

WELCOME TO SI LING PRIMARY SCHOOL

PRIMARY 1 ORIENTATION





PROGRAMME OUTLINE

Time	Programme
10.00 a.m.	Welcome
10.05 a.m.	Principal's Address
10.15 a.m.	Briefing on Admin Matters by YH
10.50 a.m.	Q&A Session
11.00 a.m.	Proceed to Classrooms
11.30 p.m.	End of Programme





SCHOOL LEADERS







PRINCIPAL MR KOE EE TIONG





VICE PRINCIPAL (ACADEMIC) MDM NURAZIAN BAJURI





VICE PRINCIPAL (ACADEMIC) MR RAJ KUMAR



STAFF JOINING US THIS MORNING







YEAR HEAD (P1 & 2) MR SETHU RAJAGOPAL





SENIOR TEACHER (LEARNING NEEDS)

MDM HAFIZAH



P1 FORM TEACHERS









MDM HAFIZAH MS CHER WEI SHAN

1 SOLIDARITY







MRS MAY NEO MDM FADLINAH

1 PERSEVERANCE







MDM RUTH YAAP MDM FARADILAH

1 INNOVATION





NIC II II I A NI A I IN I



MS AWITE SHI

1 RESPECT







LEARNING SUPPORT ENGLISH MDM JOSEPHINE LOH





MRS JANET TENG MDM HAZLINE B



LEARNING SUPPORT MATHEMATICS

strive for progress

MOTHER TONGUE TEACHERS



Mdm Chew Suet San Chinese Language Teacher



Mdm Lin Yuping Chinese Language Teacher



Miss Aw Jie Shi Chinese Language Teacher



Mdm Siti Nur Atiqah Malay Language Teacher



Mdm Faradilah Malay Language Teacher



Mdm Jayanthi S Tamil Language Teacher



PRINCIPAL'S WELCOME ADDRESS

MR KOE EE TIONG

















It means that

- you are aware of your child's learning progress in school and at home
- you work closely with the teachers to maximize your child's potential





Our Communication Channels

- MOE Parent's Gateway (PG)
- Student Handbook
- Termly Letters with School Calendar
- SLPS Facebook and Instagram











Be a Parent Volunteer @ SLPS








<u>Academic</u>

- Stretch & Focused Remediation
- Small-Group teaching
- Mass Lecture
- Writing/Oral Practices
- Revision Exercises
- Enrichment Programme





Well-being and Motivation

- P5-P1 Buddy Programme
- Level Meeting
- Birthday celebrations
- Inter-class games
- Class excursions
- Recognition for efforts
- Breakfast with Principal





BRIEFING BY YEAR HEAD

MR SETHU RAJAGOPAL,
YEAR HEAD PRIMARY 1 & 2





A DAY IN PRIMARY ONE







PROGRAMME FIRST THREE DAYS





FIRST DAY OF SCHOOL

- Have a good breakfast
- Arrive in school by 7.25 a.m.
- Assemble in the school hall and sit according to the class label

Note: P1 Parents are allowed into the school premises only on the 1st day of school.





FIRST DAY OF SCHOOL

ENGAGEMENT WITH PARENTS 2 JANUARY 2024

- Principal's Address
- Transition Talk
- P1 Recess from 9 a.m. to 9.30 a.m.*
- Only on the 1st day of school



DAY ONE

- Classroom Circle Time
 - Getting To Know Your Form Teachers and Classmates
- School Tour
- Apple Storytime





DAY TWO

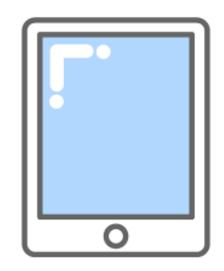
- Classroom Circle Time
 - Setting Class Rules
- Express Yourself!
 - Puppetry
 - Drawing About Myself
 - Sing and Dance





DAY THREE

- Classroom Circle Time
 - Road Safety
- Ice Breaker Games
- ICT Experience





PREPARING FOR SCHOOL

What to wear

- 1. School uniform
- 2. Black school shoes
- 3. White school socks
- 4. Name tag must be ironed onto the uniform, above the school logo.









PREPARING FOR SCHOOL

What to Pack Everyday:

- 1. Pencil case
- 2. Colour pencils
- 3. Student Handbook*
- 4. File for Letters / Homework
- 5. Water bottle
- 6. Pocket Money
- 7. Storybook
- 8. Snacks
- * Student Handbook will be issued by Week 1





FIRST DAY OF SCHOOL (2 JAN 2024)

- Do not bring school bag
- Bring a small bag for:
 - pencil case
 - colour pencils
 - wallet / food for recess
 - snacks for Snack Time
 - storybook





FIRST WEEK OF SCHOOL (DAY 2 ONWARDS)

- Bring only the stipulated books for each day
- Write the name and class of your child on all books and materials
- Teachers will collect these materials and place them in the classroom
- Bring a story book for silent reading before flag-raising ceremony





What to Pack:

for

Mathematics Books

- 1. Primary Mathematics Textbook 1A
- 2. Primary Mathematics Practice Book 1A
- 3. 1 Medium Square Exercise Book (for Maths Mental Sums)
- 4. 5-part Blue Divider File





DAY 3 OF SCHOOL (4 JAN 2024)

CHINESE LANGUAGE

- Chinese Language Activity Book1A
- Chinese Language Writing Book 1A
- 好品德 好公民 Character and Citizenship Education
 Textbook & Activity Book 1
- 1 Broad Square Exercise book Chinese Language
- 字宝宝 Flash Card 1A(Small)
- One Purple Plastic File





DAY 4 OF SCHOOL (5 JAN 2024)

MALAY LANGUAGE

- MLPS (CEKAP) Buku Activiti 1A
- Rakyat Budiman Character and Citizenship
 Education Activity Book 1
- 1 Jotter book





DAY 4 OF SCHOOL (5 JAN 2024)

TAMIL LANGUAGE

- Tamil Language Workbook 1A
- Theen Thamizh Penmanship Book 1A

- பண்புள்ள குடிமக்கள் Character and Citizenship Education Activity Book 1
- 1 Broad Line Exercise book
- 1 Jotter book



DAY 5 OF SCHOOL (8 JAN 2024)

ENGLISH LANGUAGE

- STELLAR Handwriting Book
- P1 Reading Comprehension Booklet 2
- P1 Language Usage Booklets1-4
- 1 Broad Line Exercise book (Spelling)
- 1 Jotter book (Writing)
- My Word Bank Book





DAY 5 OF SCHOOL (8 JAN 2024)

OTHER SUBJECTS:

- Inquiring Into Our World Activity Book (Social Studies)
- FTGP Book
- A4 Sketch Book
- Music Book
- Pupil's Portfolio File





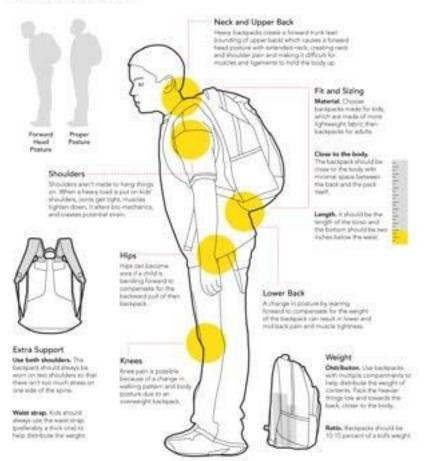
PREPARING FOR SCHOOL

Backpack

- Keep it light
- Critical strain on joints(permanent)
- Regularly pack their bags for the next day

What Heavy Backpacks Are Doing To Kids' Bodies

About 5,000 children visit emergency rooms each year because of backpack-related injuries, and at least 14,000 kids are treated for them. While not every kid will go to the hospital because of heavy backpacks, overweight loads can cause neck, back and shoulder pain and more. Below, see what is so dangerous about kids carrying heavy backpacks — and what parents can do about it.



Source Dr. Rob David, as occupable bank physician, U.S. Compact Product balan Communications of Delignation Surgeon, Phys. L. Victors, Bank Control Pattern Chinasana

THE HUPPINGTON POST





SCHOOL TERM

New school term: 2 January 2024, Tuesday

 4 terms in a year: Termly School Calendar will be shared via Parents Gateway

 All students must attend school until the end of each school term.





SCHOOL HOURS

School	Reporting	Recess	Dismissal
Days	Time	Time	Time
Mondays to Fridays	7.25 a.m.*	9.00 to 9.30 a.m.	1.30 p.m.

- * Students report to Hall (Mon)/Classrooms by 7.25 a.m.
- * Silent reading starts from 7.10 a.m.



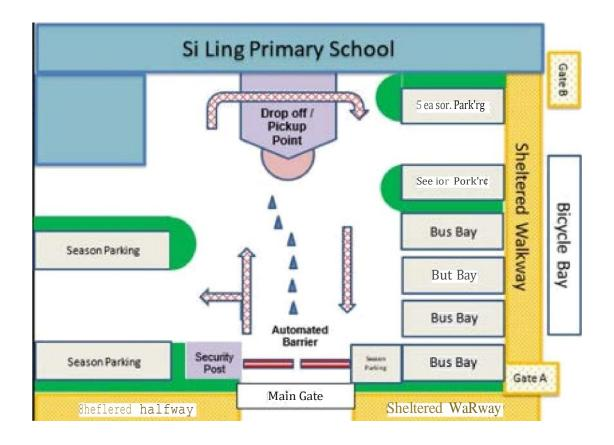


ARRIVAL AND DISMISSAL ARRANGEMENTS





ARRIVAL ARRANGEMENT



Woodlands Avenue 1





Main Gate (For Vehicles only)

6.00 a.m. to 6.00 p.m.







Gate A (Behind Bus Stop)

6.00 a.m. to 6.30 p.m. 1.20 p.m. to 2.00 p.m. INTERCOM







Gate B (Blk 371A)

6.00 to 7.30 a.m.

1.20 to 1.40 p.m.








Gate C (Blk 353)

6.00 to 7.30 a.m. 1.20 to 1.40 p.m.







DISMISSAL ARRANGEMENT

Pick up by family members / caregivers

- All P1 students will be dismissed class by class.
- Teachers will bring students to Gate A, B and C.
- Parents are to wait outside the gates.
 Please make way for the students to be dismissed.





DISMISSAL AT BLOCK 371





DISMISSAL AT BLOCK 371







DISMISSAL ARRANGEMENT

School Bus

 Teachers will bring students to the bus queues.



 Students will join the bus queues according to their bus numbers.





SEATBELT RULES

 Ensure the safety of school children. The safety of children is a shared responsibility.

- Children need to cooperate with the school bus drivers.
- Prepare your child mentally and train your child to belt up for safety at all times.





DISMISSAL ARRANGEMENT

Meet up with Elder Siblings

 Siblings meet each other at the designated Sibling's Waiting Area near the General Office.

 Siblings will leave the school according to the dismissal mode of the elder sibling.





SIBLINGS' WAITING AREA





DISMISSAL ARRANGEMENT

Student Care

 Students will be picked up by the Student Care Teachers within the school compound (either outside the School Hall or near the Bookshop)





- P5 buddies will assist the P1 students on the first week during recess.
- P5 buddies will:

strive for

- guide the P1 students to queue at the food stalls
- remind P1 students to collect their change
- teach P1 students to bring their food to the tables safely
- teach P1 students to return utensils to the receptacles











BUDDY SYSTEM







SCHOOL CANTEEN

Pocket money of about \$2 each day

Variety of food items sold:

- Chinese food
- Western food
- Halal food
- Fresh fruit juice and cut fruits
- Hot drinks and snacks









Stall

Ouenchers







SNACK BREAK

- 10 mins snack time at 12 p.m.
- Prepare a <u>simple healthy dry snack</u>
 eg. bread, fruits, biscuits
- No sweet drinks and unhealthy snacks allowed
- Try out "Snack Time" at home!





GENERAL INFORMATION

Visitors to School

- For the safety and security of our students, all visitors are required to sign into the log book at the guard post before proceeding to the General Office.
- Visitors are required to display "Visitor" pass at all times.
- Visitors are not allowed to loiter in the school or go directly to the classrooms.



GENERAL INFORMATION

- For students who are unwell, parents are required to come to school to bring them home.
- Parents must acknowledge in the 'Permission to Leave School Early Form' in the General Office.
- All parents are required to update the school whenever there is a change in dismissal mode, address or contact numbers.





FINANCIAL ASSISTANCE SCHEME (FAS)

- Available for Singapore Citizens only.
- You may approach the staff at the General Office if you need assistance
- Forms for MOE FAS can also be obtained from MOE Website.







CHILD CONCESSION CARD



Child Concession Card

The Child Concession Card is a stored value travel card that enables children to travel for free on public transport, except on Premium Bus Services and NightRider services.

A child is eligible to apply for a Child Concession Card if he/she is 0.9m and above in height, below seven years old.

The Child Concession Card can also be used to purchase food and drinks from the canteen however parents need to top-up the card at any SimplyGo Ticket Office before they can use for the purchase.

**Do note that this card is required for all students under the MOE Financial Assistance Scheme (MOE FAS).



How to Apply

Please apply for the Child Concession Card at any SimplyGo Ticket Office.



The card will be encoded with the child's name, birth certificate/passport number, date of birth and card expiry date.

Each eligible child is entitled to one Child Concession Card.

The new Child Concession Card can be used immediately and no activation is required.

Documents required:

- Proof of child's identity
- Singapore Citizen and Permanent Resident: original birth certificate
- •Non-Singapore Citizen: original passport
- Representative's original NRIC/passport (if submitting on child's behalf)

Application fee: Free





TRANSITING TO PRIMARY 1

What are the tasks that my child should be able to do independently?

- Personal hygiene eg. going to the toilet, hand washing, tying shoe laces, buttoning his/her shirt/blouse
- Look out for traffic
- Organising school bag
- Counting money and receiving change
- Asking for permission



WHAT IS IT LIKE IN SCHOOL?

Subjects taken at Primary One

All P1 students offer:

- 1. English Language
- 2. Mother Tongue Language
- 3. Mathematics
- 4. Social Studies
- 5. Art
- 6. Music
- 7. Physical Education
- 8. Health Education
- 9. Programme for Active Learning





VENDORS

Our school bus operator, Aik Shen Bus Service and our Student Care Centre provider, ACE Student Care will be available for any query and registration at the School Canteen.

You are strongly encouraged to make online purchase for school books and uniforms from 10 November 2023 onwards. Home delivery is available.



First Day of School 2 Jan 2024, Tuesday

Time: 7.45 a.m. to 9.00 a.m.

- Welcome by Principal
- Talk on Supporting Children In Their Transition To P1 by ST Learning Needs
- Recess





It takes a village to raise a child....





Thank You





FEEDBACK FORM





SCAN ME







MDM HAFIZAH

1 SOLIDARITY





MRS MAY NEO

1 PERSEVERANCE





MS JULIANA LIM

1 INNOVATION





MDM RUTH YAAP

1 RESPECT